

#### Sulochana Belhekar Samajik Va Bahu Uddieshiya Shikshan Santha

## Sant Dnyaneshwar B.Ed. College

NCTE Code No. APW05389/123665, (Marathi Medium)
Affiliated to Savitribai Phule Pune University PU/AN/B. Ed.097/2008
Email-sdbedcollege@rediffmail.com; Web: www.sdbednewasa.com

Bhanashiware, Tal: Newasa, Dist: Ahmednagar (Maharashtra) 414609; Phone/Fax- (02427) 297099

## DVV Metric 2.4.3 Competency of effective communication is developed in students through several activities such as

- 1. Workshop sessions for effective communication
- 2. Simulated sessions for practicing communication in different situations
- 3. Participating in institutional activities as 'anchor', 'discussant' or 'rapporteur'
- 4. Classroom teaching learning situations along with teacher and peer feedback



#### Sulochana Belhekar Samajik Va Bahu Uddieshiya Shikshan Santha

### Sant Dnyaneshwar B.Ed. College

NCTE Code No. APW05389/123665, (Marathi Medium)
Affiliated to Savitribai Phule Pune University PU/AN/B. Ed.097/2008
Email-sdbedcollege@rediffmail.com; Web: www.sdbednewasa.com

Bhanashiware, Tal: Newasa, Dist: Ahmednagar (Maharashtra) 414609; Phone/Fax- (02427) 297099

# 2.4.3. Programmes for the development of Communication Skills of the Students

Sr.No.	Name of the Program	Date
1	Guest Lecture on 'How to Face Group Discussion'	11/01/2024
2	Guest Lecture on "How to Face an Interview"	04/11/2023
3	Value Added Course in "Personality Development"	31/10/2022 to 16/11/2022
4	Workshop on "Effective Classroom Management"	04/12/2021

#### Sant Dnyaneshwar B.Ed College

#### Bhanashiware, Tal-Newasa, Dist-Ahmednagar

Report on Lecture on "How to Face an Interview"

Date: 04/11/2023

**Venue: Lecture Hall** 

#### **Introduction:**

The lecture on "How to face an Interview" was organized by the College for the Students of the B.Ed College. The purpose of the lecture was to provide participants with valuable insights and strategies to excel in job interviews and improve their chances of securing employment opportunities.

The lecture was delivered by **Joshi Anant M.** an experienced professional with extensive expertise in recruitment, human resources, or related fields.

#### **Method of Execution:**

The guest lecture commenced with a warm welcome to the participants and a brief introduction of the keynote speaker. The speaker began by emphasizing the significance of interviews in the job application process and how a candidate's performance in an interview can influence the hiring decision. The lecture covered several key topics related to interview techniques:

#### **Preparation Strategies:**

The speaker highlighted the importance of thorough preparation before an interview. Participants were advised to research the company, understand the job role, and anticipate commonly asked questions.

#### Crafting a Strong Resume/CV:

The lecture touched upon the significance of a well-structured resume or CV. Participants were provided with tips to tailor their resumes to match the job requirements and showcase their strengths effectively.

#### **Building a Positive First Impression:**

The speaker discussed the importance of creating a positive first impression during the interview. Participants were guided on appropriate dressing, body language, and confident greetings.

#### **Answering Interview Questions:**

The lecture provided participants with strategies for answering various types of interview questions, including behavioral, situational, and technical questions. The importance of using the STAR (Situation, Task, Action, Result) method for behavioral questions was emphasized.

#### **Asking Intelligent Questions:**

Participants were encouraged to prepare thoughtful questions to ask the interviewer at the end of the session. This demonstrates interest in the company and role and can help gather valuable insights.

#### **Handling Stress and Nervousness:**

The speaker addressed common interview-related stress and nervousness. Techniques to manage anxiety and stay composed during the interview were discussed.

#### **Interactive Session:**

Following the lecture, an interactive session was conducted, allowing participants to ask questions and seek personalized advice. The keynote speaker patiently addressed each query, shared personal anecdotes, and provided valuable tips.

#### **Conclusion:**

The lecture on " **How to Face an Interview** " proved to be highly informative and beneficial for all attendees. Participants gained valuable insights into interview preparation, effective communication, and presentation skills. The event concluded with a vote of thanks to the speaker, organizers, and participants for their active participation.

#### **Proofs of the Program**





**Notice of the Program** 



**Mock Interviews of the Students** 

**Mock Interviews of the Students** 



**Attendance of the Students** 





Sulochana Belhekar Samajik Va Bahu Uddeshiy Shiskhan Sanstha's

#### Sant Dnyaneshwar B.Ed College

#### Bhanashiware, Tal-Newasa, Dist-Ahmednagar

"Guest Lecture Report on How to Face Group Discussion"

Date: 11/01/2024

**Venue: Lecture Hall** 

#### **Introduction:**

The guest lecture on "How to Face Group Discussion" was organized by the Sant Dnyneshwar B.Ed College on 11<sup>th</sup> January, 2024. The event aimed to equip students with essential skills and techniques to excel in group discussion sessions, which are often conducted as part of various selection processes for job interviews, college admissions, and other competitive settings.

The lecture was delivered by **Mr. Ghorpade Satish D.** an expert in communication and interpersonal skills.

The guest lecture began with a warm welcome and introduction of the speaker. The speaker started by explaining the significance of group discussions in various real-life scenarios and their importance in evaluating a candidate's communication, leadership, and problem-solving abilities. Following points were covered in the lecture.

#### **Understanding the Purpose:**

The first step in facing a group discussion is to understand the purpose of the discussion topic. Participants should pay attention to the given topic, analyze its various aspects, and gather relevant information.

#### **Effective Communication:**

Participants were encouraged to practice active listening and speak clearly and confidently. The speaker stressed the importance of expressing thoughts coherently and logically, using appropriate gestures and maintaining eye contact.

#### **Leadership and Collaboration:**

The lecture emphasized the significance of being a team player and a leader at the same time. Participants were taught how to strike a balance between assertiveness and respecting the opinions of others.

#### **Time Management:**

Managing time effectively during group discussions is crucial. The speaker shared tips on structuring responses concisely, avoiding unnecessary repetition, and being mindful of the time limit.

#### **Content vs. Delivery:**

The lecture discussed the balance between content and delivery style. While having valuable content is essential, the delivery, body language, and presentation skills also play a vital role in leaving a lasting impression.

#### **Handling Disagreements:**

Participants were taught strategies for dealing with disagreements and conflicts constructively. Encouraging healthy debates and showing flexibility were highlighted.

#### **Interactive Session:**

Following the lecture, an interactive session was held, allowing participants to ask questions and seek clarification on specific aspects related to group discussions. The keynote speaker patiently addressed each query and provided valuable insights.

#### **Conclusion:**

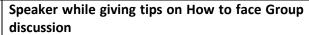
The guest lecture on "How to face Group Discussion" proved to be highly informative and beneficial for all attendees. Participants gained valuable knowledge and practical tips that will aid them in approaching group discussions with confidence and competence. The event concluded with a vote of thanks to the speaker, organizers, and participants for their active involvement.

#### **Proofs of the Program:**





Notice of the Program





**Participated Students in Group Discussion Session** 



**Attendance of the Program** 





### Sant Dnyaneshwar B.Ed College

Bhanashiware, Tal- Newasa, Dist- Ahmednagar

.....

#### Report on workshop on "Effective Classroom Management"

Date: 06/12/2021

**Venue: Lecture Hall** 

#### **Introduction:**

The workshop on "Effective Classroom Management" was conducted to address the challenges faced by students- teachers in maintaining a productive and engaging learning environment. The event aimed to equip teacher students with practical strategies and tools to create a conductive atmosphere for learning, reduce disruptive behaviors, and enhance overall student engagement and academic performance. The workshop was attended by 75 students of the First and Second Year of B.Ed. Active Participation of participants contributed to rich discussions and shared their experiences, making the workshop a dynamic and interactive learning experience.

#### **Objectives:**

- To understand the importance of effective classroom management in optimizing student learning
- To explore various strategies and techniques for establishing a positive and organized classroom environment
- To learn practical methods for addressing behavioral challenges and maintaining discipline in the classroom.
- To provide teachers with tools and resources to engage students actively and promote participation in the learning process.

#### **Workshop Highlights:**

#### 1. The Importance of Classroom Management:

The facilitator emphasized that effective classroom management is vital for creating a supportive and respectful learning environment. When students feel safe and engaged, they are more likely to participate actively and achieve better academic results.

#### 2. Establishing Classroom Rules and Expectations:

Participants learned about the significance of establishing clear and concise classroom rules and expectations. The workshop explored the benefits of involving students in setting these guidelines, which can foster a sense of accountability.

#### 3. Proactive Strategies for Classroom Management:

Various proactive strategies were discussed, such as arranging the physical layout of the classroom to enhance interaction, using positive reinforcement to motivate students, and establishing routines to create a structured learning environment.

#### 4. Dealing with Disruptive Behaviors:

The workshop covered practical techniques for addressing disruptive behaviors, including deescalation strategies, conflict resolution approaches, and positive redirection. Teachers were encouraged to focus on understanding the root causes of behavioral issues and responding empathetically.

#### 5. Engaging Teaching Methods:

To maintain student interest and participation, the workshop introduced interactive teaching methods, technology integration, and differentiated instruction. These approaches aim to cater to diverse learning styles and keep students actively engaged in their studies.

#### **Conclusion:**

The workshop on "Effective Classroom Management" was a resounding success. It provided Student-Teachers with valuable insights and practical tools to create a positive and engaging learning environment. By understanding the importance of classroom management and implementing the strategies learned during the workshop, teachers are better equipped to support student learning and foster academic success.

#### **Proofs of the Program:**






**Notice of the Program** 



**Lecture on Effective Classroom Management** 



**Participative Students** 

**Attendance of the Students** 





#### Sulochana Belhekar Samajik Va Bahu Uddieshiya Shikshan Sanstha's

#### Sant Dnyaneshwar B. Ed. College

#### A Certificate Course on Personality Development

#### Academic Year 2022-23

#### Report

Name of the Activity: A Certificate Course on Personality Development

Period / Date: 31/10/2022 to 16/11/2022

**Venue: Regular Classrooms** 

Sant Dnyaneshwar B. Ed. College is always committed to provide quality and skill based education to the every class of the society. To enhance the Professional skills of the students and they must be to face successful job interviews therefore college has started a certificate course on 'Personality Development' in the academic year 2022-23.

#### **Objectives of the course:**

- 1. To build up positive vibes among the students.
- 2. To improve confidence among students.
- 3. To develop critical thinking.
- 4. To improve communication, problem solving and presentation skills.
- 5. To help in cop-up with professional environment.
- 6. To improve interpersonal skills.


**Method of Execution:** 'Personality Development' is a certificate course that consists of 30 Hrs. Mr. N. A. Khillare a faculty of the college has appointed as a course teacher. 30 Students from First and Second year B Ed course has enrolled for the course. This course is conducted from 31/10/2022 to 16/11/2022. College has followed proper assessment and evaluation process for this course. After completing of the classes according to the schedule of the course, a theory examination is conducted. The students who secured passing marks earned the certificate of the course.

#### **Learning Outcomes:**

1. Student got an exposure for self-development.

- 2. Course became helpful for Developing Personality.
- 3. Student Improved nonverbal communication.
- 4. Student developed their effective communication skills.
- 5. Student developed their Logical thinking.

#### **Proofs of the Programme:**









#### Sulochana Belhekar Samajik Va Bahu Uddieshiya Shikshan Santha

## Sant Dnyaneshwar B.Ed. College

NCTE Code No. APW05389/123665, (Marathi Medium)
Affiliated to Savitribai Phule Pune University PU/AN/B. Ed.097/2008
Email-sdbedcollege@rediffmail.com; Web: www.sdbednewasa.com

Bhanashiware, Tal: Newasa, Dist: Ahmednagar (Maharashtra) 414609; Phone/Fax- (02427) 297099

## 2.4.3 Simulated lessons by the Students

# शिक्षणशास्त्र महाविद्यालय अभिरूप पाठ- पाठ टाचन Simulation Lesson-Lesson

विद्यार्थी शिक्ष Pupil Teac	काचे नांव :— her's Name :	मा लाट	8	।।जदेव		पट क्रमांक Roll No.	86
दिनांक :	7/2/022				लप पाठ क्रम	ांक: [	69
विषय : Subject	अाशिप-	घटक Unit	द्याताकु	Simi	dation Les	हांता <i>व</i>	
वेळ: २ - Time	2.30 mit	FA. 3	ार्गाह्यता : Std.	७वी	Sub-Un		
पूर्वज्ञान : — Previous K	विद्यार्थी	संख्येचे	प्रकारः द	र वर्गमु	न हे	बदक	स्रांगतात
शैक्षणिक साघ Teaching Ai	-1111	,खडू	ातळ्टा.				
गट प्राध्यापका Group Prof		ा भी	ते पुन	र खिल	112 30	ा-यू	

## फलकलेखन- Black Board Writting

- दिनांक	विषय - भागित	इ. ७ वी
1712/082	घटक - द्यातीक	~ ~ ~ ~ ~ ~ ~ ~ ~ ~ ~ ~ ~ ~ ~ ~ ~ ~ ~ ~
The second secon	अशी करतात	
भ हातांक -	हिंचा अनेक राष्ट्र के ग्र	गाकाराचे छाताक
आता 2 ही स		
वेळा छेउन केले	व्या गुणाना रोशे 2 हा पार	या व हु हा
-राची मांड्ली		6."
	00, 000,00	
2×2×2×2×2×		ड हा पाया
थेथे 8 वेळा र	पार्व व 4 हा चाता व	; आहे
मांडणी थोंड	न्यात 28	
का भारणा क		

आश्य (Content)	शिक्षक (Teacher's
प्रस्तावना - ०००	
विद्याशा मिलानी आपण संख्येचे स्कार	0-0-0
वधताना नेसागक संख्या हा सकार वार्यतला	ाशक्रिक विद्याश्वाना
तसर्व दीन समान नेसीर्गेक संख्येच्या गुनाकरा	मेव्यान
-ला आपमा वंश क्रिशती.	CINCIPAL TO
ने व्यापन का मख्येचा को लिहाताने	0 0
ता आपम खालीलप्रमाणे लिहितो	विश्वाक्राभी
4x4=16.	
आज आपण उ समान नभागक संख्याचा	Cleans -
गुगाकार कसा करतात ते वध्नार अहोत	· · · · · · · · · · · · · · · · · · ·
आता 2 हा बाख्या अनेक वेळा	द्वैक्राच - शिक्सक
ध्येन मेर्गाकाराची माडगी थोडक्यात कशी	साज आपण ४
करतात त पाहु.	गुर्गाकार कमा
१ २ x २ x २ x २ x २ x २ x २ x २ x २ x २	आहोत -
२ हाऊन भुगाकार केला आहे. ही माडणी	0°C > 0
शान्त्रशात २८ अशी करतात येथे 28	शिधेकलेखन - शिक्ष
हे भूगाकाशीय द्याताक कप साहे	नाव लिहितात
यामध्ये 2 हा पाया व 8 हा छातातु	0
आहे .	विषय विवेचन - शिक्ष
सामान्य पठी व ही कुर्गितिही सेख्या	चांताल म्हर्गे काय
असल तर, axaxa/ (m वें जा)= a"	41119 020101 0319
am ये वाचन (a या द्वातांक m) असे	
ळ्रतात इस लही मेमाहीक संख्या आहे	शिक्षक - द्याताकार
कोगत्याही अख्येचा पहिला छात उद्वांत ती	सोडवून घेतातः
संख्याच असते.	0.7
54 = 5x5x5x5 = 625 म्हणजे 54 या	शिक्षक विद्यार्थीन
वातालित संख्येची किंमत 625 साहे.	- Carcaro
संख्येचा छातां ज जर । असेल तर तो न	
लेहिन्याचा संकेत आहे.	शिक्षक पाठाचा
	, riord)
जसे 5'= 5 , a'= a.	

	ते पार्गि करून त्यांचा द्यांताक व पाया सागतात व पाया सागतात व पाया सागतात व पाया सागतात विद्यार्थी प्रत्या करतात उपयोजन विद्यार्थी प्राप्त विद्यार्थी साप्त विद्यार्थी लक्षपूर्वक समुवान विद्यार्थी साप्त विद्यार्थी साप्त विद्यार्थी लक्षपूर्वक समुवान विद्यार्थी साम्राम्य	
		* हातिंड-
iall Activity)	विद्यार्थी कृती	2×2×2×2×2×2×2×2×2
पूर्वज्ञान विचारतात.	विद्यार्थी लक्ष्मपूर्वक	गुगाकार केला आहे.
		करतात .
माहिती देतात.	The state of the s	
		द्यांताक आहे.
1000, 11		ALIBERTI STOLLONG
करतात ते पारणार		कर्म त्याचा घाताक
फलकावर पाठाचे		
4)6(0)(4) 4(0) 0	60	0 0
उट्राहरुगाद्वार		ज्ञानाच्या आधाराने
समयापुन सागतात्.		
विविध उपाररे	1	00
माहिती देतात	विद्यार्थी ल्यापूर्वक येळा	विद्यार्थी खसमान
	0 00 0	द्यातां कित संख्येची
स्माराप् करतात्.		

## अभिरूप प्रतिमान (Simulation Model) सांधिक अध्यापन (Team Teaching)

पदनिश्चयन श्रेणी (१)असमाधानकारक. (२)सरासरी (३)समाधानकारक,(४) चांगला, (५)उत्कृष्ठ

अ.नं	पायन्या	पायऱ्या निकष	ম্কু	ण गु	[VIV]	Mar	ks
4		The state of the s	9	2	3.	8.	4
9	पाठ टाचण Lesson Not	नीटनेटके, अचूक आणि परिपूर्ण(Neat,Correct and complete)			_		
2	प्रस्तावना	संबंधित आणि प्रेरक (Relevant & stimulating)			•	-	-
3	Introduction	पूर्वज्ञान जागृती आणि घटकांशी योग्य सांगड (Revival of privious knowledge & linking with the topic)	**				
R		हेतुकथन आणि शिर्षकलेखन (Statement of Aim & Title writing)			1	1	
4	सादरीकरण Presentation	कथन/ स्पष्टीकरणातील स्पष्टता आणि ओघवतेपणा (Clarity & Fluency in/Narration/Illustration)			-		
Ę.	· · · · · ·	प्रश्न-स्पष्ट,संक्षिप्त आणि व्याकरण दृष्ट्या अचूक (Question- Clear,concise & grammatically correct)		• •	-	-	
6		प्रश्न-तार्किक आणि विचारप्रवर्तक (Question - Logical & thought Provoking)			~	(	
۷.		प्रश्नाचे वितरण व प्रयतन (Distribution of questions & Reinforcement)			-	1.	Γ
9		फलक लेखन कार्य (Black Board Work)		Г	Г	رسنا	F
90		वायन स्पष्टता / दिग्दर्शन सुकरता (Clarity in Reading)		Г	-	-	t
99		शैक्षणिक साधनांचा वापर व उदाहरणांचा वापर (Use of Teaching Aids)	-		L	-	t
92		आशयावरील प्रभुत्व (Mastery over the content)		Г		ب	1
93		संघ सदस्यांची निवड (Sclection of team members)	Г		-	ن	ŧ
18		संघ सदस्यांची भूमिका व समन्वय (Roll & Co ordination among team members			3	V	ŧ
14		संघ सदस्यांचा समान सहभाग (Equal participation of team members)		Ė		2	t
١٤		वर्ग व्यवस्थापन व वेळेचे व्यवस्थापन(Clasroom & Time Management)	-			U	ŧ
10	मूल्यमापन	उदिष्टानुसार संकलन (Recapitulation as per objectives)		-		0	1
16		उपयोजन- योग्य स्जनशील (Application-Appropriate / creative)		-	~		f
9		गृहकार्य-योग्य / कृती आधारित (Homework-Appropriate/activity based)		T	-	1	t
0		संघ अध्यापनाची परिणामकारकता (Effectiveness of team teaching)		1	1	1	t

गुणात्मक शेरे-(Qualitative Feedback -If any)

विदयाधी अलगाग, यां जला.

# शिक्षणशास्त्र महाविद्यालय

# अभिरूप पाठ- पाठ टाचन Simulation Lesson-Lesson Plan

विद्यार्थी शिक्षकाचे नांव : सीलाट शितल र Pupil Teacher's Name :	ज्ञामदेव पट क्रमांक 8 हरू Roll No.
दिनांक: 22 - 2-022 Date	अभिरूप पाठ क्रमांकः ०२ Simulation Lesson No.
Subject विशान घटक गती द	ग्रातीचे अपंचटक ग्रातीचे प्रकार Sub-Unit स्कार
वेळ: २.२.30 min मि. 30 min state	: ६ वी
	मातील भक्ती वस्तुन्या भतिचे विभाव
शैक्षणिक साधने पाला , खडू , पुस्तक Teaching Aids: गट प्राध्यापकाचे नांव : प्रा माहित पुले - Group Profs. Name	इ ाकिल्लारे यम य

## फलकलेखन- Black Board Writting

विधर	उ-६वी
[60102 -	५ - गती व गतीचे प्रकार
396100	5 - भित्रे प्रकार
क्राती-वस्तुचे हराविक पेळेत	- अ गतीचे प्रकार
चळा रिकाणापासून दुसरा।	ा नेषीय गता
किकारी होते असलल विस्था	पन @ नैकरेषीय गता.
याला गती म्हणतात.	

आशय (Content)	शिक्षक (Teacher's
THE STATE OF THE S	
त्रस्पावणी - ०० ।	0 0 0
विद्यार्था मिहाना आपल्याला रेजिच्या	शिक्तक पुवेबान् जासती
जावना त अनेक वस्त्मध्ये हालचाल होताना	गानमान वस्तुविषयी
दिसते हालचाल होनासा वस्तू अतिसाम	ययो कशात.
अहित असे आएं। म्हेंगता पुस्तकातील	0 0 0
निधात कार्वात्या वस्तू भात्मान, अवस्थात	चिद्धाक विद्यार्थाना
ादसत झाहत. त्याच्या गत्नेसिष्टी कोर्गत	मालीती देतात
फरक दिसतात. ते विद्याश्यांकी साशितले	
वसची वार पार्त असताना इतर वारने	
गतिमान स्थितीत दिसतात किंवा तुम्ही	There are
गतिमान असताना क्तर वास्ने वस्त कीतिमा	शिक्षक विद्यार्थीता
शाल्याचे सामतः	
3615061191	समारादिन सामापाप
THE COUNTY STATE OF THE	
(भव नेपन नाम करना पाल) जुलाहा	
	्ट्रीक्बर्च - ।इसिक्
तर ता पस्तू जातमान आहे असे म्हणतात	आज आपण
तर मंग आज आपण गती व गतीचे प्रकार	सकार अभ्यासवार
अभ्यासनार आलेत	,
K गता - वस्तूचे हराविक वेळेत एका हिक्का	क्रीधिकलेखन -
-पासून दुसन्या डिकानी होत असने ले	
विस्थापन स्टाज याला वस्तुची गती स्टातात	।शक्ष क पालकावर
The American	Bushalo a
<u>वस्तुच विस्थापन म्हणजा स्थान क</u> ह्ला होरा	विषयवियम् - शिक्ष
() नेपीय कार्य नेपी — 1 C	सकार शाबब्दल
न जिल्ला विस्तिति । विस्तिति	समजावून सारातात्
लात असेल , तर त्या वस्तुची गती रेषीरा	- विद्यार्थी भिप्ता
अहि असे आपण म्हणता.	जीवनात अनेक वस्त-
) नैकरेषाय गता -	क्सित हाल्याल होना
पुका सर्व रेषेत न ज्ञागान्या वस्तुच्या	आहेत असे आपव
गतीस नैकरेषीय गती असे स्ट्रातात.	0 पुरतकातील चिशात
	The state of the s
	भागमान अवस्थेत
- 17.33	

edi Activity)	विद्यार्थी कृती (Students's Activity)	कौशल्य एकत्रीकरण (Skill Amalgamation)
कात दीनावीन	0.00.0	
करत । चराताल	विद्यार्थे। लक्ष्मपूर्वेक उत्तरे	यान- १
विद्यार्थीमोबत	हतातः व भमजावून घतातः	् छ विद्यार्थी पुस्तक
	0 0 0	-ताल चिर्म पार्न
वभगुरया गताबद्ख	(वेष्यार्थ) लक्ष्मपूर्वेक	त्याच्या गतीमध्ये
	पुक्तात.	कोणते करक दिसता
		ते सागतात .
4.5		@ गतीचे उदाररो
		स्रोगतात.
110	0 0 0	
वेगवंगळा. उदार्ल	विद्यार्थी संस्मूर्वक	आळलन -
	समजावून होतात	० विद्यार्थी वस्त्र-
	(1019-4) 011111	
रेन्द्रणाच क्यातात	विष्यार्थी अयुग करतात	सागतात अत्य राज्य
हर्पेक्ज्ञच कर्राम	विष्याया भवन कर्तामा	@ावत्थाया स्वाय गता
गता व गतान		व चळ्रबारा गणा
अलाप-	A	जामहील करके व
		त्याचा उदाहरे व स्पष्
20	0 00	ळ्यात.
पाठाचे नाव लिलात	विद्यार्थी कलयाच	0 0
11074	निरिध्नण करतात	उपयोजन विद्यार्थी
नानी व रातीचे	~	पुस्तकातील चिहाचे
चाहीती उदावरमाध्य	विद्यार्थी अवर	निरिध्नण करतातः
माहाता उपार्काप्य	करतात .	
) Janie		कीशल्ये -
नी आपल्याला रोज्या		© विद्यार्थी शिक्षकांच्य
मध्ये हालचासू होता	विद्यार्थी लक्षापूर्वक	संस्नाची उत्तर देतात
न्या वस्तु गातिमान	1 3 3 3 3 3 3	
म्हलता. प्रश्नु-		भारती व गतीचे सकर
कागत्या वस्तु	अभयावेच न्यां।	सांगतात.

46) स्टीलाट शिनल सार्वेदन

## अभिरूप प्रतिमान (Simulation Model) तंत्रज्ञानावर आधारित पाठ (Technology based Lesson)

पदनिश्चयन श्रेणी (१)असमाधानकारक (२)सरासरी (३)समाधानकारक,(४) चांगला, (५)उत्कृष्ठ

अ.नं. प्रायन्या		प्रायन्या निकष	(প)			Ma	rk
अ.न	. पायन्या /	1नक्ष	9	2	3	8	T
9	पाठ टायण Lesson Note	नीटनेटके, अचूक आणि परिपूर्ण(Neat,Correct and complete)			-	+	
2	प्रस्तावना	संबंधित आणि उत्साहवर्धक (Relevant & stimulating)				ن	
. 3	Introduction	पूर्वज्ञान जागृती आणि घटकांशी योग्य सांगड (Revival of privious knowledge & linking with the topic)				ن	1
8		हेतुकथन आणि शिर्षकलेखन (Statement of Aim & Title writing)	_	÷		-	
4	सादरीकरण Presentation	कथन/ स्पष्टीकरणातील स्पष्टता आणि ओघवतेपणा (Clarity & Fluency in/Narration/Illustration)			)	/	
Ę		प्रश्न-स्पष्ट,संक्षिप्त आणि व्याकरण दृष्ट्या अचूक (Question- Clear,concise & grammatically correct)				/	
U		साधनाची जोडणी (Connecting Device)			10	~	
٤:	14 + 11	तंत्रज्ञानाची आशयाशी सांगड (Correlation of technology with content)	,.		-		L
9.		तंत्रज्ञानाची वापरातील सृजनशीलता (Creativity in use of technology)				1	
90		वर्ग आंतरक्रिया (Class interaction)			A 75.5	4	-
99	1 / AV	फलकलेखन कार्य (Blackboard Work)	*			_	1
97.		आशयायरील प्रभुत्व (Mastery over the content)			4		
93	24M	अध्ययन अनुभवातील विविधता (Variation in learning experiences)			4	/	1
98		साधनाची हाताळणी (Handling of device)			V	7	
94		तंत्रज्ञानाची अध्ययन अनुभूतीशी सागड (Correlation of technology aim learning experiences)				/.	-
9 €	7. T. S.	विद्यार्थी प्रतिसाद (Student Response)	4.7		1		
90	संकलन	योग्य सुजनात्मक उपयोजन (Appropriate/creative application)			1		20
96	Recapitulation	योग्य कृतीआधारीत (Appropriate / activity based)			0		
99	उपयोजन Application	वर्गव्यवस्थापन आणि वेळेचे व्यवस्थापन (Classroom & Time Management)			Ų.	1	
90	गृहकार्य Homework	एकूण प्रभाव (Overall impression)			-		

गुणात्मक शेरे-(Qualitative Feedback -If any)

प्रकावना (प्रवेड्गानावर डाम्मारिक



#### Sulochana Belhekar Samajik Va Bahu Uddieshiya Shikshan Santha

## Sant Dnyaneshwar B.Ed. College

NCTE Code No. APW05389/123665, (Marathi Medium)
Affiliated to Savitribai Phule Pune University PU/AN/B. Ed.097/2008
Email-sdbedcollege@rediffmail.com; Web: www.sdbednewasa.com

Bhanashiware, Tal: Newasa, Dist: Ahmednagar (Maharashtra) 414609; Phone/Fax- (02427) 297099

2.4.3: Classroom Teaching – Learning Situations along with Teachers and Peer feedback

**Sample Documents** 

## BED 207: INTERSHIP

# Activity E : Observation of peers EVALUATION SCHEME

Rating Scale 1) Unsatisfactory 2) Average 3) Satisfactory 4) Good 5) Excellent

No.	Steps	Criteria	1	2	3	14	1
1.	Introduction	Previous knowledge			L		1
2.		Curiosity arousing/ motivating attractive					-
3.		Statment of aim				-	1
4.	Presentation	Use of illustration, Clarity of thought					1
5.		Use of teaching-aids & demonstration					-
6.		Classroom interactions				V	-
7.		Participation of students, interest created			-	-	-
8.		Mastery over the content			V		-
9.		Blackboard work			9	V	
10		Students response			~		
11.		Reinforcement (+ve,-ve)			~		
12	Evaluation	Types of questions			-		
13		Types of application Questions			1		
14		Homework/assignment			1	7	
15		Class control			1	-	
16		Time management.		1		•	
17		Lesson details			1		
18		Feedback (+ve,-ve)			1		L
19	).	Remarks as per check list		1	1		L
20	).	Neat & complete Lesson note (name, sub, date etc.)			1		
		Marks out of -100			oly		_

	Marks out of -100	64
Qualitative Feedback,(if any):-		THE CO.
	Sign of Professor In-	charge

	ह्वनी टाहरी	दिशावने ह - वुकड	31
पायरी	चांगले मुद्दे	सदोषता	मी काय केले असते ?
) प्रस्तावना	प्रथनावना पुर्व जानावट भागिति टोती	पृथ्नावना फाट घोउपयम साती	चेत्र्य प्रश्नावना
) विषय -प्रतिपादन	विषय- प्रमिषाव	-	-
ा) विषय – विस्तार	चिर्णय- विस्तार चीर्य केला. प्रश्नाचे वितरण	-	
) प्रश्न पद्धती	योज्य प्रकार स्रातः		
ं) शै.साहित्य	भे साहित्याचा चीत्र्य वापट	औ साहित्याचा बाधिन वापट	योग्य वेळे <b>टा</b> में साहित्याचा वापट छेला अरम
) फलक लेखन	छत्रकुते छन्। अध्यक्ति होने	क्रमा वातर इंशक्तरमा	केनाळाडुन्या वापर केला अयमा
विद्यार्थी सहभाग/ शिक्षक सहभाग	भाग यागला		
मूल्यमापन	व्योग्य मुल्युमाः	-	
शिक्षक व्यक्तिमत्व	अलम ट्याक्त		

#### BED 207 : INTERSHIT Activity E : Observation of peers EVALUATION SCHEME

Rating Scale 1) Unsatisfactory 2) Average 3) Satisfactory 4) Good 5) Excellent

No.	Steps Steps	Criteria	1	2	3	4	1
_	Introduction	Previous knowledge			V		
2.	Illinos	Curiosity arousing/ motivating attractive			L		1
3.		Statment of aim				L	1
4.	Presentation	Use of illustration, Clarity of thought			V		
5.		Use of teaching-aids & demonstration		4	V		
6.		Classroom interactions			V		
7.		Participation of students, interest created				-	
8.		Mastery over the content				/	
9.		Blackboard work			V		
10.		Students response			/		
11.		Reinforcement (+ve,-ve)				-	
12	Evaluation	Types of questions			1		I
13.		Types of application Questions			V		
14		Homework/assignment			1		
15		Class control				1	
16		Time management			-		
17		Lesson details			1		
18		Feedback (+ve,-ve)			1		
19		Remarks as per check list			1		_
20		Neat & complete Lesson note (name, sub, date etc.)			1	1	
		Marks out of -100			6	>	

 dback,(if any):-	

Sign of Professor In-charge

Control of the last of the las	तिकारी स्थापकार हारायम् निकारीयस्य	आहम्म वन्त्र	31
the same	षांगले मुद्दे	सदीवता	1 4
MANAGE	िक्षाभा वाद्या		भी काय केले असते ?
aged r	शे त पाढ्दा	12	मोजक्या शब्दा
	SHE USEME	वेळ जाग्राकाहे	प्रस्मावना केली
_	विज्य योग		अध्यो
१४ -प्रतिपादन	पुछोर माध्यक्र	-	-
	विषय विस्तार		
वर-विस्तार	ग्रीम्य विकार	-	-
	arre arre		
	पश्न योग्य	पस्न श्रेक्या	सर्धा दित प्रस्त
ন অ্বলী	पुकार विसाद		विचारत भरमे
		1 - nert are	tacial acri
	अह		
. ताहिष	योग्य तापर	-	
	क्रिय आह		
तक लेखन	क्रिया कार	-	-
	अराम भरि	000	Rolling Co. 7
वर्षी सहभाग/	विवयाची अस	अही विद्यार्थ	कार्य विद्यार्थी
क्ठ सहभाग	91121 19116	अहमाग हम गाही	and the same of th
	91(2) 3.11		याशाठी प्रथल.
पन्तपन	मूल्पमापल		
	चीग्य आहे		
Dr	क्याक्ते मत्य		
<sup>इक</sup> व्यक्तिमत्व	तमावी आहे		
(MINERS 1)	-		
and the same			0

## BED 207 : INTERSHIP Activity E : Observation of peers EVALUATION SCHEME

Rating Scale 1) Unsatisfactory 2) Average 3) Satisfactory 4) Good 5) Excellent

No.	Steps	Criteria 1	2	3	4	1
1.	Introduction	Previous knowledge		1	-	+
2.		Curiosity arousing/ motivating attractive		1	1	+
3.		Statment of aim		1	1	1
4.	Presentation	Use of illustration, Clarity of thought		T	+	1
5.		Use of teaching-aids & demonstration			T	-
6.		Classroom interactions		V	1	
7.		Participation of students, interest created	1		1	
8.		Mastery over the content			1	
9.		Blackboard work				-
10.		Students response			V	
11.		Reinforcement (+ve,-ve)	1		V	
12.	Evaluation	Types of questions			V	-
13.		Types of application Questions		_	-	+
14.		Homework/assignment	_	-	-	+
15.		Class control	-	+	+	1
16.		Time management	-	+	+	1
17.		Lesson details	+	+	+	1
18.		Feedback (+ve,-ve)	+	+	1	
19.		Remarks as per check list	+	+	1	-
20.		1 to I asson note (name, sub, date of	7	<u>ا</u>		-
20.		Neat & complete Lesson note (marks out of -100	_		5	

	Remarks as per check list
	Neat & complete Lesson note (name, sub, date etc.)  Marks out of -100
	Marks out or
Qualita	tive Feedback,(if any):-
	Aug L
	Sign of Professor In than
	○ Scanned with OKE

कः नवजीवन र	गार्थाग्रीङ विद्याद्व एवर्गीचे प्रकृ	क्षात्र - हा - वुकडी विहिनावर	· 34
पायरी	धांगते मुद्दे	सदोषता	मी काय केले असते ?
प्रस्तावना		पुस्तावना पूर्व	पश्नावना पूर्व
		व्यानावर भागास	
		नरहती	केली अध्यो
वेषय -प्रतिपादन	विवाद्यः प्रम्वा-	A CONTRACTOR IN INC.	-
PPIPPIK - PPP	दून छेले आहे.		
	विषय- विस्तार	_	_
वेषय – विस्तार	क्यार्ट आई		
12.00	1		
श्न पद्धती	त्रमण तेशवया	-	
	न्य वितिद्धा		
	व्यान्य आह		
ौ.साहित्य	योग्ध वापट	2	0
	क्टा आह	<b>मेर्यकावर्</b> दि	त्रेयकार्वहाल अस
लक लेखन		अदाट मार्ग वाच-	बोवरपर्यंत विश
	0-00	૦થારા આવ શાદ	अशे किदिलः
द्यार्थी सहभाग/	विवयाया प्रम-	-	-
क्षक सहभाग	धाद अलभ		
यमापन	मुद्धमा पूर्व		
	योख उत		
धक व्यक्तिमत्व	अन्य भार		

पाठ निरिक्षक शिक्षक प्रशिक्षकाची सही

Activity E : Observation of peers BED 207 . III Z

EVALUATION SCHEME Scale 1) Unsatisfactory 2) Average 3) Satisfactory 4) Good 5) Excellent

The second second	Criteria	1	2	3	4
io. Steps	Previous knowledge				+
1. Introductio	Curiosity arousing/ motivating attractive			-	1
2.		-	-	1	1
3.	Statment of aim  Use of illustration, Clarity of thought	+	-	1	~
4. Presentatio		-	-	-	
5.	Use of teaching-aids & demonstration	-	_		
6.	Classroom interactions				
7.	Participation of students, interest created				
8.	Mastery over the content				1
9.	Blackboard work			1	+
10.	Students response		$\top$	-	
11.	Reinforcement (+ve,-ve)		+	+	-
12 Evaluation	Types of questions		+	V	
13.	Types of application Questions		1		
14.	Homework/assignment		+		
15.	Class control		+	+	1
16.	Time management	1	+	+	1
17.	Lesson details	+	+	-	
18.	Feedback (+ve,-ve)		+	1	
19.	Remarks as per check list	$\dashv$	+	1	1
20.	Neat & complete Lesson note (name, sub, date	etc.)	+	-	1
	Marks out of -	- 43	- 1	-1	66

Qualitative Feedback,(if any):-	1.	
		- M

Sign of Professor In-charge



	<u>ार्जात स्वर्णातः</u> मार्जाते - स्वर्णातः	एकश्वा	
पायरी	चांगले मुद्दे	सदोषता	मी काय केले असते?
प्रस्तावना	प्रकावना ची प्रकारची शह	22 —	
विषय -प्रतिपादन	विजय- प्रमिपा न् आस्ट्रिस	4 _	-
विषय – विस्तार	आहे. विषाया - विस्तात विश्वत आहे.	विस्ताद लावला	विस्ताद योज्य वेळ छेला अस्म
श्न पद्धती	अपयो जनात प्रश्न पद्रश्निच	_	-
.साहित्य	वापट अस भाह वी धाहित्याचा चीच्य वापट	-	
नक लेखन	विद्यार्थी	भाइतात आहे	स्पार छेले अध्य
गर्थी सहभाग/ क्षक सहभाग	आहे		
<b>मापन</b>	मुल्यमापन	_	
क व्यक्तिमत्व	व्यक्ती मत्व		CONTRACTOR OF THE PARTY OF THE

Sauce nover Letticken Season - France of Feeding Stabilism Semistrate

## Sant Dayaneshwar B.Ed College

## Feedback from Practice Teaching School

Academic Year: 2-017 - 18 Name of the School: Navjeevan Vidyalaya, Dahigaon - ne Name of the Person: Shinde S. D.

Designation: Head Master Contact No: 9850001747

Email ld: navajeevan mvd@ g mail com

## Rate the trainee teacher based on the performance in following aspects:

	1000	Average	Good	Excellent
	Poor	Arciago		
Teaching Lessons			V	
Theme based lessons		+	-	V
Co teaching lessons		-	V	
Observation of the school records		1	_	1

## 2. Involvement of Traince Teacher in other activities:

Sr.No	Activities	Participation (Yes/ No)
	Supervision Duties during school examinations	V
1	Supervision Duties during senses	
2	Conducting activities for school students	~
3	Assistance during School programs	
4	Preperation of teaching Aid	

## 3. Kind of periods allocated to trainee teacher (tick on the option applicable)

	Always	Frequently	Sometime	Never
Subject Perio	ods V	-	-	
PT Periods				
Library Perio	ods		+	
Art/ Craft Pe	riods	1		

		-
4.	Any suggestion to the Kingueledge	e of Methodology & 0
	- There is not a first	of Methodology &
	language.	Similar D
	0 4	HEAD MASTER

Navjeevan Vidyalaya, Danigson-Ne Tal. Shevgaon, Dist. Ahmodnagar

ming Special Desilies in Normalek 1. States Ladder Series States from Seminifica s

## Sant Duyaneshwar B.Ed College

# Feedback from Practice Teaching School

	Lectione	
	Academic	Vear 2020-21 Nahigaan-ne
Name	e of the Schools Lavjeeva	n Vidyalaya, Jahigaen-nl e Vishwarath Jaggnath
	A LIL LINE I LI CONTRACTOR	* 20 0 C V
	gnation Asst-Teache	and amail. com
Fina	off tile Vis had arractive based of	
,	1. Rate the trance reacher	Poor Average Good Excellent
,	Carabian Lossons	

Teaching Lessons
Thome based lessons
Co teaching lessons
Observation of the school records

2. Involvement of Trainee Teacher in other activities:

Involve	Activities	(Yes/ No)
Nr.No		1
1	Supervision Duties during school examinations Conducting activities for school students	
- T	1 A second all the table of the second	
4	Prependion of teaching Aid s	

3. Kind of periods allocated to traince teacher (tick on the option applicable)

Kind of periods and	Always	Frequently	Sometime	Never
Subject Periods P1 Periods			<u> </u>	
Art/ Craft Periods				

	Anv	suggestion	for	traince	tenel	er:
4	Anv	Still Edward	No.			

Good work

Signature S

Sulochana Belhekar Samajik Va Bahu Uddeshiy Shikshan Sanstha's

## Sant Dnyaneshwar B.Ed College

# Feedback from Practice Teaching School

	nool: Adosh UI	00170			
inc i c.	ASS-Teacher	Con	stact No:	a604	07-45
tion:	ASS-Teacher		mare i.e.		
ooleen on <del>Talle</del> Grant on the teach	00				
1:_4	showedhishwar a sa	TEM.			nocts:
	traince teacher based on th	e perforn	nance in fol	lowing a	specisi
cate the	trainee teacher bases		Average	Good	Excellent
		Poor	Average	V	
Teachir	ng Lessons		_	V	
Theme	based lessons	-	-	V	
Coteno	hing lessons		-	V	
Observ	ation of the school records				
	4				
		other act	ivities:		
Townbye	ment of Traince Teacher in	Other acc			
Involve				Partie	ipation
Involve		105		(Yes/	No)
Sr.No	Activit	700		1	
	16/03/2020		ninations		
	C Sision Duties during S	chool exar	minations		Yas .
Sr,No	Supervision Duties during s	chool exar	minations nts		yes :
Sr,No	C Sision Duties during S	chool exar hool stude rograms	ninations nts		Yas .

	Always	Frequently	Sometime	Never
Desiredo				
Subject Periods				
PT Periods		./		
Library Periods		-V	1.7	
Art/ Craft Periods				6.

4.	Any suggestion for trainee teacher:	content	knowledge	suffidono
				/

### Sam Unyaneshwar B.Ed College

the second secon

### Leadback from Practice Leaching School

Academic Years 23018 153

Name of the School	adosh vi	ddya	mond	liv	glewasa
Name of the Person			· B ·		02 200 46920
Designation:	ASS- Teach	gN C	intact No.	460	noghear
	mulalishuman s				
1. Rate the trai	nce teacher based or	the perfor	mance in fo	Howing	uspects:

	Poor	Аустарс	Good	Facellest
feaching Lessons		1 == 1	-	+ 1
Theme based lessons	-	1-	V	.1 1
Observation of the school records		1	1	1 1

## 2. Involvement of Trainee Teacher in other activities;

Sr.No	Activities	Participation (Yes/ No)	
1	Supervision Duties during school examinations	V-3	
2	Conducting activities for school students	703	
3	Assistance during School programs	190	
4	Preperation of teaching Aid	-1	

## 3. Kind of periods allocated to traince teacher (tick on the option applicable)

-T	Always	Frequently	Sometime	Never
Subject Periods PT Periods		V.		
Library Periods Arts Craft Periods		~	~	

Any suggestion for trainer teacher: conjust who wiled 32 sufficients

### Sant Dayaneshwar B.F.d.t. Jaga

Foodback from Practice Leachury School

Academic Von 2021-22

me of the Se	chool:	Adosh			mand	lie 1	NEWS
me of the Pe		Shende					
signation:_	H	m.		Co	ntact No:	98	501671
nail ld:	resienda	ra shende 7135	-000	mai	1. 60		
		teacher based o	- 23	ā.,,		llowing	aspects:
Ť			Pe	oor	Average	Good	Excellen
Leachi	ng Lesso	ons			1	1	
Theme	hased le	essons		7		-	
Conca	ching les	sons		-		1	
		the school records	s			1	
description of the							
descendence		3553	ivities		-		icipation / No)
2. Involve	Superv	Acti	ivities g school	ехал	inations		
2. Involve	Superv	Action Duties during activities for	ivities g school school :	exam	inations		
2. Involve	Superv Conduct Assista	Acti	ivities g school school: l progra	exam	inations		

3. Kind of periods allocated to trainee teacher (tick on the option applicable)

	Always	Frequently	Sometime	Never
Subject Periods		~		-
PT Periods				
Library Periods Art Craft Periods		-		

4. Any suggestion for trained teacher Content Knowledge Sufficient.

कुडरायाज्य आदर्श विद्या महिर, नेपाला ता. नेपाल, वि. अन्यन्य

### Sant Dayaneshwar F. Ld. Callega

### Feedback from Practice Teaching School

Academie Veat: 202121

I. Rate	he traince teacher based on t	the perform	nance in fo	Howing a	ispects:
F		Poor	Average	Good	Excellen
Leach	ning Lessons	1	1		-
Them	e based lessons				
Conte	aching lessons		1	1	1—
♣ 10.40 (0.00)					
Obser	vation of the school records	other activ	ities:		11-
Obser	vation of the school records		rities:		ipation
2. Involv	vation of the school records  ement of Trainee Teacher in  Activiti	es		Partic (Yes/)	
2. Involv	vation of the school records	es hool exami	nations		
Obser	vation of the school records  ement of Trainee Teacher in  Activiti  Supervision Duties during sc	es hool exami	nations		

4. Any suggestion for trained teacher:

PT Periods Library Periods Art/ Craft Periods

Name of the School:

Signature चि<u>शापिकी</u> मुख्याध्यापिकी ग्रीमती ताईसाहेच कदम कन्या विद्यालय सोनई,ता.नेवाता,जि.अहमटनगर

## Sant Dayaneshwai Relat Fallege

### Feedback from Practice Teaching School

Academic Year, 2000 20

1. Rate tl	ne traince teacher l	based on the	. navlaomi	nee in G	llowing a	sneets:
-					-	
Total			Poor	Average	Good	Excellent
	ing Lessons				1	
The second secon	e based lessons			1 _		1
The second second	ching lessons			_		1,0
Cheser	vation of the school	records	I		i	
Sr.No		Activitie	s	STATE OF THE STATE		ipation
Sr.No		Activitie	s		Partie (Yes/)	
1	Supervision Dutie	s during sch	ool examin	ations		
1	Conducting activi	s during sch	ool examin	ations		
1	Conducting activi Assistance during	s during sch ties for scho School prog	ool examin	ations		
	Conducting activi	s during sch ties for scho School prog	ool examin	ations		
1 2 3 4	Conducting activi Assistance during	s during sch ties for scho School prog ching Aid	ool examin ol students grams		(Yes/)	No)
1 2 3 4	Conducting activi Assistance during Preperation of tea	s during sch ties for scho School prog ching Aid	ool examin ol students grams	ck on the	option ap	no)
1 2 3 4 4 3. Kind o	Conducting activi Assistance during Preperation of tea	s during sch ties for scho School prog ching Aid to traince t	ool examin ol students rams	ck on the	(Yes/)	No)
3. Kind o	Conducting activity Assistance during Preperation of teach f periods allocated	s during sch ties for scho School prog ching Aid to traince t	ool examin ol students rams	ck on the	option ap	no)
3. Kind o	Conducting activity Assistance during Preperation of teach f periods allocated Subject Periods	s during sch ties for scho School prog ching Aid to traince t	ool examin ol students rams	ck on the	option ap	no)

4. Any suggestion for trainee teacher:

मिल्ड सरी

Name of the School:

Signature

James किया क्यांच्यापिका

शीमती ताईसाहेच कंदम कन्या विद्यालय
कोन्द्री ना नेदाता,जि.अहमदनगर